



Alpha Series SF₆ Gas Insulated Ring Main Unit

40.5 kV, 1250A, 25kA



Westinghouse Leading The Future of Electrification

- A Global Heritage Brand with 130 Years of Product Innovation
- Perfect Products, Creative
 Services, and Competitive Price

Since 1886, Westinghouse Has Brought The Best To Life.

Westinghouse remains a trusted name globally in consumer and industrial products. Built on a heritage of innovation and entrepreneurial spirit, Westinghouse products were the first to supply the United States with AC electric power, transmit a commercial radio broadcast and capture man's first step on the moon. Today, Westinghouse continues to grow its diverse portfolio with a wide range of product categories that include home appliances, consumer electronics, lighting and power generation.



Contents

Overview1
Technical Features2
References and Standards3
Environment and Operating conditions4
Technical Parameters5
Functional Units6
Standard Combination9
Application Scheme10
Product Introduction11
Protection relay12
Overall Dimensions13
Diagram of Installation Foundation14
Order Information

WWestinghouse

Overciew



The core unit of Alpha+40.5kV series SF_6 gas insulated RMU uses patented self-energized load switch, vacuum circuit breaker with ultra-low resistance and primary live parts, which are sealed in a stainless steel air tank fully filled with SF_6 to isolate with the outside, ensuring that the switchgear and all live parts in the air tank will not be affected by the outside environment. This exempts the unit from maintenance, improves the reliability of power supply, enhances personal safety and meets the needs of economic and reliable operation.

Field of Application

- Onshore/offshore wind farms
- · Medium and large photovoltaic power stations
- Small medium voltage substation
- Industrial enterprises
- · Large buildings and venues
- Airport, port and rail transit

• Municipal engineering, commercial complex, urban center, etc.



Technical Features



Technical Features

 Alpha series RMU is standardized based on the same platform, compact and reliable;

- SF₆ gas isolated;
- Rated voltage: 40.5kV;

- All primary live parts are sealed in a stainless steel air tank fully filled with ${\rm SF}_{\rm 6:}$

• Resistance to internal arc fault;

· Earthing switch has earthing making capacity;

• With mechanical interlocking, ensuring correct and reliable sequential operation;

• All primary devices are sealed in a stainless steel air tank, applicable to the distribution sites with salt mist, moisture or susceptible to contamination;

• 450/500mm* wide, compact, light-weight, saving occupation area;

• Designed based on a full-metal, full-seal, and modular concept, achieving a whole life cycle of primary live equipment maintenance free.



References and Standards

1

Alpha Smart RMU

References and Standards


• IEC_62271-100 Alternating-current high-voltage circuit-breakers • IEC_62271-102 High-voltage alternating-current disconnectors and earthing switches • IEC_62271-200 A.C. metal-enclosed switchgear and controlgear • IEC 62271-103 High voltage load switch • GB/T 3906 A.C. metal-enclosed switchgear and controlgear for rated voltages of 3.6kV - 40.5kV • GB/T 3804 A.C. high voltage switches for rated voltages from 6kV to 40.5kV • GB/T 1984 Alternating-current high-voltage circuit-breakers High-voltage alternating-current disconnectors and earthing switches • GB/T 1985 High-voltage alternating current switch-fuse combinations • GB/T 16926 • GB/T 11022 Common specifications for high-voltage switchgear and controlgear standards Degrees of protection provided by enclosure (IP code) • GB/T 4208 • GB/T 15166.2 Alternating-current high-voltage fuses--Current-limiting fuses







Environment and Operating Conditions



Environment and Operating Conditions

- Temperature: -25°C
- Average within 24 hours (max.): 40
- Rated voltage: 40.5kV
- Operating temperature: -25°C~+40
- Altitude: 2000m
- Degrees of protection: core unit (gas tank) IP68
 Operation mechanism room IP4X
 Cable room IP4X
- Insulating gas: SF₆
 Relative pressure at 20 0.03Mpa

For special operating conditions different from the normal ones above in the use environment, the manufacturer and the end user must reach an agreement. If special severe operating environment is involved, please do consult with the manufacturer and supplier.

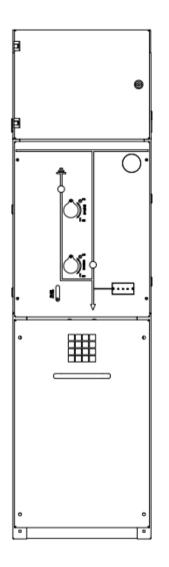


Technical Features

Model	C Load Switch	D Vacuum Circuit Breaker	
Rated voltage (kV)	40.5	40.5	
Rated current (A)	630	630/1250	
Rated withstand current (kA/s)	20/4	20/4 (25/4)	
Rated short circuit making current (peak) (KA)	50	50 (63)	
Electrical endurance (times)	E2	E2	
Rated short circuit breaking current (kA)		20 (25)	
Short-circuit making capacity of earthing switch	E1	E1	
Internal arc rating	25kA/1s		
Mechanical life of circuit breaker (times)		10000	
Mechanical life of disconnector (times)		5000	
Mechanical life of load switch (times)	5000		
Mechanical life of earthing switch (times)	3000	3000	
Power frequency withstand voltage (across the Isolating distance) kV	118	118	
Power frequency withstand voltage (common value) kV	95	95	
Lightning impulse voltage (across the Isolating distance) kV	215	215	
Lightning impulse voltage (common value) kV	185	185	
Annual leakage rate (%/year)	0.01	0.01	
Degrees of protection	IP68	IP68	
Width mm	450	450 (500)	



C Load Switch



Standard Configuration

- · Self-energized load switch
- Manual operation mechanism for self-energized load
 switch
- · Earthing switch

Ŷ

-l⊢⊗

- · Manual operation mechanism for earthing switch
- Density meter
- Potential indicator (indicating that the cable outlet bushing is charged)
- 630A internal busbar
- · Cable room with interlocking with earthing switch
- Earthing busbar

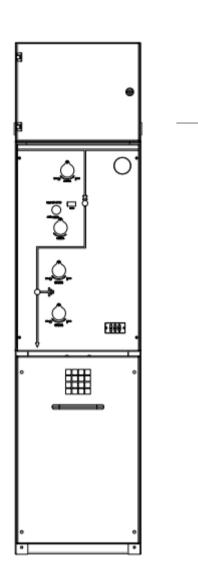
Optional Accessories for Additional Charges

Electric operation mechanism for self-energized load
 switch

- · Inlet line arrester
- Single cable outlet bushing (630A)
- · Short circuit and earthing fault indicator
- · Reserved external bus extension, bus coupler
- Bushing CT or feed-through CT
- · Low pressure tank (400mm in height)

D Vacuum Circuit Breaker

1



пH

⊣⊢⊗

Standard Configuration

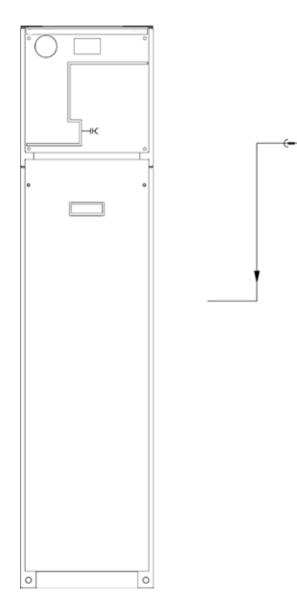
- 630A/1250A vacuum circuit breaker
- · Manual operation mechanism for vacuum circuit breaker
- Three-position isolated earthing switch
- Manual operation mechanism for three-position isolated earthing switch
- Potential indicator (indicating that the cable outlet bushing is charged)
- Density meter
- 630A/1250A internal busbar
- · Cable room with interlocking with earthing switch
- · Earthing busbar

Optional Accessories for Additional Charges

- · Electric operation mechanism for vacuum circuit breaker
- Inlet line arrester
- Single cable outlet bushing (630A/1250A)
- · Short circuit and earthing fault indicator
- AP330-R series microcomputer integrated protection device
- · Reserved external bus extension, bus coupler
- Bushing CT or feed-through CT
- · Low pressure tank (400mm in height)



R Cable/Bus riser without earthing switch



Standard Configuration

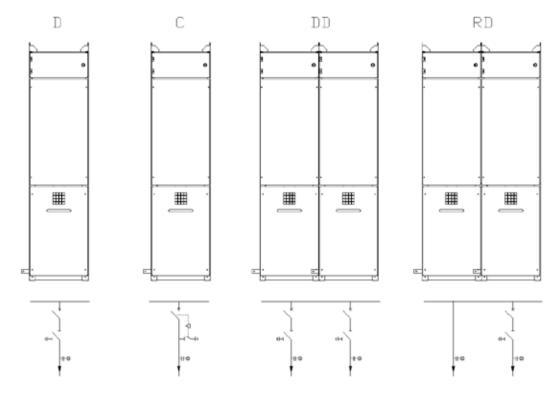
- 630A/1250A internal bus
- Outlet bushing in front of the unit 630A/1250A
- Potential indicator (indicating that the cable outlet
- bushing is charged)
- Density meter
- Earthing busbar


Optional Accessories for Additional Charges


- Inlet line arrester
- Short circuit and earthing fault indicator
- Reserved external bus extension, bus coupler (bus)
- · Low pressure tank







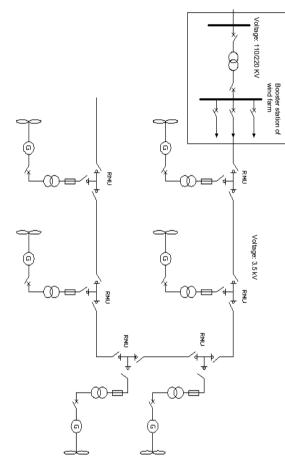




9 Alpha Smart RMU



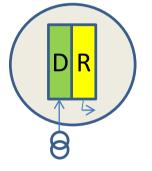
Combined application scheme suitable for wind turbine tower cabin



Alpha 40.5 DR

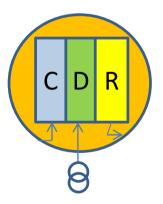
Fan transformer to protect the circuit breaker cabinet +

outgoing cabinet




Alpha 40.5 CDR

Fan transformer to protect the circuit breaker cabinet + outgoing cabinet + load switch incoming cabinet

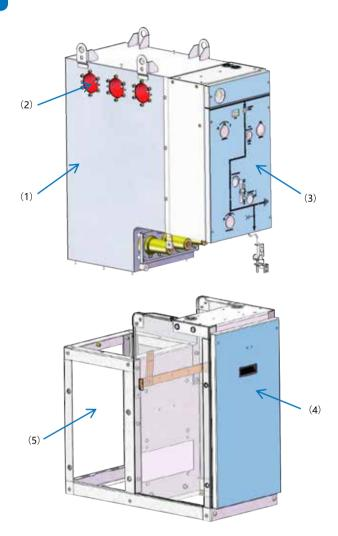


Alpha 40.5 CCDR

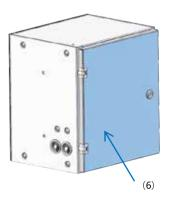
Fan transformer to protect the circuit breaker cabinet + outgoing cabinet+2-way load switch incoming cabinet



Alpha 40.5kV Series SF6 Gas Insulated Ring Main Unit



Alpha 40.5kV series SF_6 gas insulated RMU has the self-energized load switch, vacuum circuit breaker with ultra-low resistance, and primary live part sealed in a stainless steel air tank fully filled with SF_6 to isolate with the outside, ensuring that the switchgear and all live parts in the air tank will not be affected by the outside environment; the air tank is installed on the base of cable room made of aluminium zinc plate; the operation mechanism and the door plate of the cable room are interlocked to realize reliable and safe sequential operation; with over 90% of metal materials, it exempts the unit from maintenance, improves the reliability of power supply, enhances personal safety and meets the needs of economic and reliable operation.



Note:

(1) Stainless steel air tank filled with SF₆

- (2) Bus connection expansion bushing
- (3) Operation mechanism and door plate
- (4) Door plate of cable room
- (5) Base of cable room
- (6) Secondary instrument box



AP330 Microcomputer Protection Measurement & Control Device



AP330

• Voltage classes of 110kV and below;

• ARM9 core-based 32-bit flash MCU, independently, developed and produced;

• Fashionable appearance, delicate structure and large LCD;

• Four-directional navigation panel, easy and quick to operate;

• Powerful function integration: integrating protection, measurement, control, monitoring, communication,

fault recording, event recording and other functions;

• High precision measurement of current, voltage, power, power factor, frequency, zero-sequence current,

zero sequence voltage, calculated kilowatt-hour;

• Number of on-line event records up to 256, dynamic refresh based on FIFO, records with time stamp to prevent loss in case of power down;

• This series unit can be installed in parts or in combination;

Alpha Smart RMU

Enerswit⁺40.5kV Series SF₆ Gas Insulated Ring Main Unit

Features

With compact and small size, it greatly reduces occupation area and is easy to be installed in wind turbine tower cabin and outdoor switching room, which facilitates site installation, shortens construction period and improves economic benefits.

The height of product is increased by 200mm or 400mm according to the configuration of the low-pressure room.

Functional Units	Functional Scheme	Width (mm)	Depth (mm)	Height (mm)
С	Load switch cabinet	450	850	1800
D	Vacuum circuit breaker cabinet	450 (500)	850	1800
R	Cable/Bus riser without earthing switch	450	850	1800
PT	PT cabinet with load switch	450	850	1800



C+C+D+R

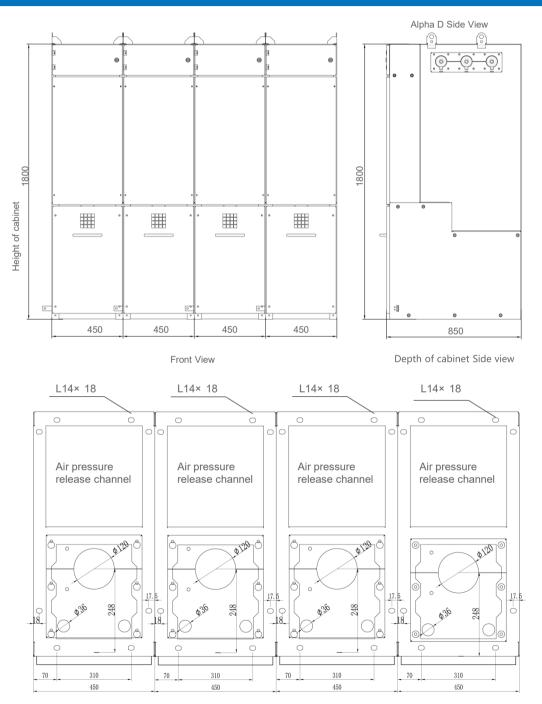
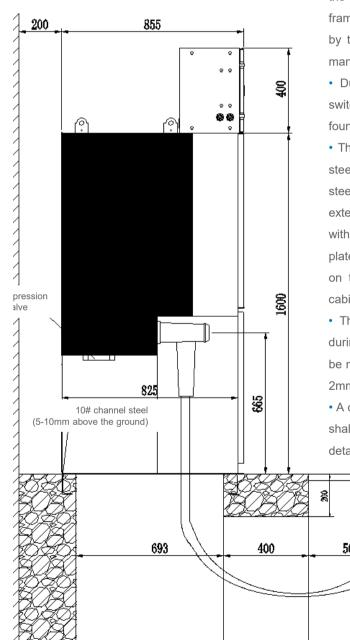


Diagram of Bottom Tapping



A-A



· Generally, the foundation framework shall be buried using secondary pouring method by electrical installation unit after the completion of civil construction, and the foundation framework shall be fabricated based on the drawings prepared by the design department according to the requirements the manufacturer;

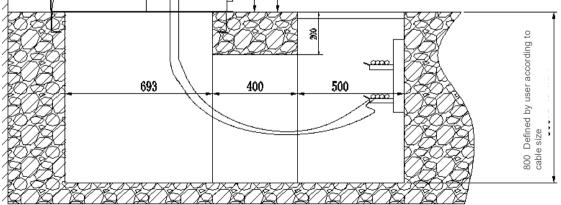
Size unit : mm

· During the design of civil construction, the foundation of switch cabinet shall consider the height of channel steel for foundation frame, and slightly leave some margin;

· The foundation frame is welded by channel steel and angle steel. There is no strict requirements for the height of channel steel, which can be selected according to actual bearing. The extension distance of foundation frame shall be kept consistent with the size of switch cabinet frame (excluding front door plate), which is 825mm. The total length of the frame depends on the layout of switch cabinets and the number of switch cabinets in each row;

· The foundation frame shall be subject to level calibration during pre-burying, which requires that the level error shall not be more than 1mm/meter, and the total error not be more than 2mm;

· A channel steel (including PT cabinet) for fixing switch cabinet shall be arranged between adjacent intervals, see floor plan for details;





Standard Combination

Order Information

Order Information

- Model, name and scheme of RMU
- · Rated voltage, rated current and required quantity
- Manual operation mechanism or electric operation
- mechanism, and indicate the voltage for electric operation
- Name and quantity of spare parts
- Other special requirements shall be put forward before
 ordering

Accompanying Documents and Attachments

- Certificate of Conformity (factory test report)
- Operation Manual
- Packing List
- Operation Handle



OUR PROMISE

Westinghouse is built upon a tradition of dependability and innovation.

Today, we strive to make everyday life a little better by offering a wide range of quality products and services you can trust.

WHY WESTINGHOUSE ?

Since 1886, Westinghouse has brought the best to life. Today, Westinghouse Electric Corporation remains a trusted name globally in consumer and industrial products. Built on a heritage of innovation and entrepreneurial spirit. Today, Westinghouse continues to grow its diverse portfolio, which includes a wide range of product categories, including home appliances, consumer electronics. Lighting and power generation.







Westinghouse Pennsylvania, USA

Westinghouse LV MV Product sp. z o.o. Warsaw, Poland

Westinghouse Lv Mv Product Sdn. Bhd. Penang, Malaysia

Westinghouse LV MV Product Dubai, UAE

Westinghouse LV MV Product Istanbul, Turkey

WWW.westinghouselvmv.com Email: info@westinghouselvmv.com

™ & © 2023 Westinghouse Electric Corporation. All Rights Reserved.

V.35.11.2023

